

Outdoor LED Security Light BWSW1400L50RB



Features

All purpose long lasting energy saving LED security light with integrated photocell for dusk to dawn operations. An excellent alternative solutions to incandescent fixtures. Ideal use for security and general lighting in outdoor residential, commercial, and hospitality applications. Fixture can be mounted to a standard junction box (not included).

Construction

Housing is made from die-cast aluminum with a durable powder coat. Power supply connections must be made inside a junction box (not included).

Finish

Rubbed bronze finish.

Diffuser

Clear prismatic acrylic diffuser.

Electrical

Input 120VAC / 60 Hz. Built-in photocell Not compatible with dimmers. Minimum starting temp -4° F/-20° C

LED

Integrated LED modules capable of producing: 12W = 1400 source lumens 5000K (CCT). Rated for 50,000 Hrs. 80 CRI.

Certification

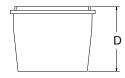
ETL certified for outdoor damp locations. Title 24/J8A Compliant


Warranty

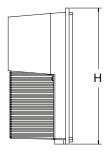
Limited warranty: This fixture is free from defects in materials and workmanship for a period of 5 years from date-of-purchase.

Specifications and dimensions subject to change without notice.

Ordering Information:



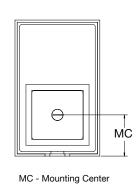




LOCATION **PREPARED**

COMMENTS

CATALOG NUMBER



DATE

QUANTITY

FIXTURE TYPE



		Source					
Bronze	LED	Lumens	CCT	Н	W	D	MC
BWSW1400L50RB	12W	1400	5000K	11"	6-7/8"	5-1/4"	3-3/8"